

SHADOW DOM ATTACKS AND PREVENTION METHODS – **A REVIEW**

Dr. N. Alamelu Mangai Assistant Professor, Department of Information Technology, Kongunadu Arts and Science College, Coimbatore, Tamilnadu, India. Email: alamelumangai.n@gmail.com

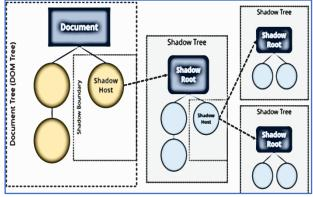
ABSTRACT

Shadow DOM attacks refer to security vulnerabilities that can occur when using the Shadow DOM (Document Object Model) feature in web development. The Shadow DOM allows developers to encapsulate their HTML, CSS, and JavaScript, making it more difficult for external code to interfere with or modify the components within it. This paper dwells upon the potential attack vectors that can be exploited if not properly secured.

Keywords: Web Development, DOM. attacks, preventive methods.

INTRODUCTION

The Shadow DOM (Document Object Model) is a crucial component of web technologies, particularly in modern web development. The Shadow DOM provides a way to encapsulate a DOM subtree within a document. This means that the elements, styles, and behaviors within the Shadow DOM are scoped and isolated from the rest of the document. Styles defined within the Shadow DOM are scoped to the elements within that Shadow DOM subtree (Figure 1).



(Figure 1: Shadow DOM Structure)

This prevents styles from leaking out and affecting other parts of the document, and it also prevents external styles from affecting elements within the Shadow DOM. The structure of the Shadow DOM subtree is separate from the main document's DOM structure. While elements within the Shadow DOM can be accessed and manipulated programmatically, they are not directly accessible from outside the Shadow DOM, encapsulation and modularity. enhancing Shadow DOM allows for the composition of complex user interface components by encapsulating their internal structure and styling. This makes it easier to manage and maintain large web applications by breaking them down into smaller, reusable components.

Uses of Shadow DOM:

1. Web Components: The Shadow DOM is a fundamental part of the Web Components standard, which allows developers to create custom HTML elements with encapsulated functionality and styling. Web Components consist of four main specifications: Custom Elements, Shadow DOM, HTML Templates, and HTML Imports.

2. UI Libraries and Frameworks: Many modern UI libraries and frameworks, such as Polymer, Angular, and React, leverage the Shadow DOM to build reusable and encapsulated components. These frameworks provide abstractions and tools to simplify the creation and management of Shadow DOM-based components.

Benefits of the Shadow DOM:

1. Encapsulation: Encapsulating components within the Shadow DOM helps prevent unintended style and behavior conflicts, making it easier to maintain and reason about complex web applications.

INTERNATIONAL JOURNAL OF CURRENT ENGINEERING AND SCIENTIFIC RESEARCH (IJCESR)

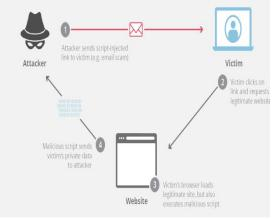
2. Reusability: Components built using the Shadow DOM are inherently reusable, allowing developers to create modular and composable user interface elements that can be easily integrated into different projects.

3. Scoped Styling: Scoped styling provided by the Shadow DOM enables developers to apply styles to specific elements without affecting the global CSS namespace, leading to more maintainable and predictable CSS code.

SHADOW DOM ATTACKS

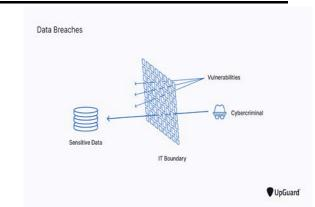
The Shadow DOM is a powerful feature of modern web development that enables encapsulation, modularity, and reusability of web components, contributing to the development of more scalable and maintainable web applications. Some common Shadow DOM attacks include:

1. Cross-site scripting (XSS): Attackers may attempt to inject malicious scripts into the Shadow DOM, which can then execute within the context of the web page, potentially stealing sensitive information or performing unauthorized actions (Figure 2).



(Figure 2: Cross-site scripting (XSS))

2. Data leakage: Improperly implemented Shadow DOM can lead to unintended data exposure, where sensitive information within the encapsulated components is inadvertently accessible to malicious actors (Figure 3).



(Figure 3: Data leakage)

3. DOM manipulation: Attackers may attempt to manipulate the Shadow DOM to alter the appearance or behavior of components in unintended ways, potentially leading to user confusion or exploitation of vulnerabilities.

PREVENTING SHADOW DOM ATTACKS

To prevent Shadow DOM attacks, developers should follow best practices such as:

1. Sanitizing inputs: Ensure that all user inputs are properly validated and sanitized to prevent XSS attacks.

2. Implementing Content Security Policy (CSP): Enforce CSP headers to restrict the sources from which resources like scripts, stylesheets, and fonts can be loaded, reducing the risk of XSS attacks.

3. Securing data access: Limit access to sensitive data within the Shadow DOM and implement proper authentication and authorization mechanisms to control who can access it.

4. Avoiding inline scripts and styles: Minimize the use of inline scripts and styles within the Shadow DOM, as they can increase the risk of XSS attacks.

5. Regularly updating dependencies: Keep all libraries and frameworks used within the Shadow DOM up-to-date to mitigate the risk of known vulnerabilities being exploited.

6. Using secure coding practices: Follow secure coding practices and adhere to security guidelines provided by frameworks and libraries used in the project.

CONCLUSION

By implementing these measures, developers can help mitigate the risk of Shadow DOM attacks and ensure the security of their web applications. Additionally, staying informed about emerging threats and security best practices is essential for maintaining a robust defense against evolving attack vectors.

REFERENCES

1. Flanagan, David. "JavaScript: The Definitive Guide." O'Reilly Media, 2020.

2. Grigorik, Ilya. "High Performance Browser Networking." O'Reilly Media, 2013.

3. "Shadow DOM v1: Self-Contained Web Components." W3C Working Draft, 19 May 2016.

4. "Using Shadow DOM." MDN Web Docs, developer.mozilla.org/en-

US/docs/Web/Web_Components/Using_shadow _DOM.

5. Koch, T. "Building Web Components: Scalable, Maintainable, and Powerful Web Components for a Complex Web." Apress, 2020.

6. PavithraKodmad, "Shadow DOM in Depth", Google Web Fundamentals, developers.google.com/web/fundamentals/webcomponents/shadowdom.

7. Wattenberg, Martin, and Kriss Schaffer. "How to Shadow DOM."Medium, 16 Mar. 2020, medium.com/swlh/how-to-shadow-dom-43615a4cbe5f.

8. Zacharias, Ryan. "Understanding Shadow DOM v1: Creating Self-Contained Web Components." Smashing Magazine, 14 Feb. 2018.

9. "Shadow DOM API." MDN Web Docs, developer.mozilla.org/en-

US/docs/Web/API/ShadowRoot.

10. Panchal, Bhagyashree. "Styling Web Components Using Shadow DOM."Medium, 5 Sept. 2019.13.