

NEURO SENSORY WITH IOT

Asst prof. Ms. Varamahalakshmi. O¹, Hema R², Mrudula TS³, Nishkala S⁴, Thirumala Samhitha K M⁵

4th vear BE Department of Telecommunication Engineering, SJCIT, India ¹varu.o92@gmail.com, ²hemarajanna123@gmail.com, ³mrudulats58@gmail.com ⁴nishkalas73488@gmail.com, ⁵tsamhitha30@gmail.com

Abstract

With the advancement in technology, the mode of interaction with the electrical devices has also advanced. This paper proposes a brain computer interface BCI for regulating everyday house hold appliances ranging from a simple mechanical switch based control of electrical devices to IoT based wireless control facility. technology includes an EEG device to acquire signals associated to the brain activity and communication protocol. The BCI and integration of IoT for "CONTOLLING THE **THINGS** REMOTELY" is a promising and emerging technique to make home environment comfortable by easy access, automation and optimization of home appliances such as television sets, ac light bulbs and so on. In addition to this, monitoring brain activity in real time through cloud server a major role in education and medical fields to monitor the concentration and attention levels of students and to monitor brain activity of patients in coma respectively. [12][7][1] **Keywords— Brain Computer Interface** (BCI), Internet of things (IoT), Eelectro

encephalography (EEG)

INTRODUCTION I.

According to survey, a human brain consists of infinite interconnections of neurons. They communicate with each other by sending some electrical pulses, which consist of electrical charge. These charges create some amount of force to generate electric field with varying electrical potential. Our scalp which is about (micro volts). This micro voltage can be sensed by the sensor and electrodes. The sensor or

electrode is placed on the forehead of our scalp based on the standard configuration (10 or 20 electrode system). These measurer mints are known as electroencephalography (EEG) [1][6]. Electroencephalographic, Neuro sky mind wave mobile is an EEG device to capture the activity of brain (attention and medication levels). All electrical activity of brain is recorded from the scalp surface at a particular position [1], The captured Brainwayes pattern by EEG normally range from 0.5 to 100 µV, has a sinusoidal shapes and they are measured from peak to peak [2].

Name	Frequenc	Activity
Delta	0.5 - 4 Hz	Deep, dream sleep
Theta	4 - 7 Hz	Mediation, ment al imagery
Alpha	7 - 13 Hz	Relaxed ,calm, not thinking
Beta	Above 13 Hz	Alert, normal, awake

TABLE 1. EEG [2]

Here mainly concentrating on the brain activity (attention and meditation values) of children (brain activity), patients, and also controlling the things remotely through cloud, this make easy to controlling the remote devices.

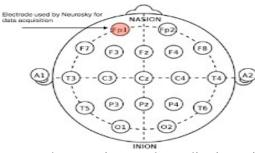
Internet of Things (IoT) is a one of the best technologies in the world which as has wide range of applications. IoT includes a vast range of systems, sensors and networking products, which works by exchange of data through cloud using wireless sensors and controllers. Advancement is applied in the field computational and power network interconnections to provide for everyone and every required product [3] like brain activity of children in hospitals and quadriplegic people. (Controlling the things remotely) We are analyzing the data for above applications. Data is generated from EEG device it gets uploaded to cloud through MQTT Here we are using things speak or Ubidots (cloud platform) for analyzing brain data and also controlling the things [1] [3].

II. EQUIPMENTS

- A. Hardware
- Arduino Nano
- Neurosky sensor cap
- RN42 Bluetooth Module
- ESP 8266
- Breadboard
- 2 channel Relay
- IR Receiver
- LED'S
- B. Software
- things speak
- Arduino IDE 1.8.5
- Python IDE

III. PROPOSED METHODOLOGY

Here we use non-invasive methods for acquisition of EEG signals, it is done by using the NeuroSky Mind Wave Mobile device. This device uses a single electrode which sits on the forehead of a person, and records the electrical activity from the frontal lobe of the human brain. Mind wave mobile has a fp1 electrode which is standard configuration given by 10/20 system Figure 1 and a reference electrode is used which is the A1 electrode. Two states of mind namely attention and meditation can be recorded using this device, also the blink strength of the eye is recorded. Corresponding



to each attention and meditation signal, the device outputs other nine types of wave signals [11]

Fig. 1. Schematic of the 10-20 electrode system





Fig 2: attention and mediation levels

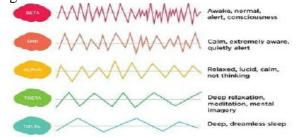


Fig. 3: EEG Wave Frequency Ranges

Data acquisition is done by EEG device called Mind wave Mobile. The process raw data is obtained from the front part of the scalp where we get different signals like alpha beta gamma theta and delta and This will be preprocessed by microchip in mind wave and these signals represent the mobile concentration and mediation level of mind Figure 2. Different signals have different range of frequencies. Figure 3, for each different frequency range is having different behavior in human body, mainly we are focusing on concentration and meditation levels of mind .Alpha waves and Beta waves has a frequency range of 8-14 Hz and 13-30 Hz respectively take place while relaxing or reflecting and the user is concentrating. [5][12]. Arduino Nano is a micro controller used for computing EGG signals using Bluetooth protocol, the processed data is digitalized while coming from mind wave mobile EEG device through Bluetooth and thus the computation takes place. Esp8266 or esp32 is a Wi-Fi module, where Nano and ESP are connected via SPI protocol, ESP is connected to local wireless LAN and the data is publish form EEG device to cloud through MQTT and also sending command to control.

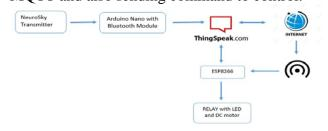


Fig 4: Control Flow

IV. CONCLUSIONS

We has to obtain EEG signals through Neuro Sky with usage of algorithums. And through the bluetooth protocol the values of the EEG are sent to serial communication to laptop for interfaceThen obtained interfaced output has to be transmitted to cloud through HTTP protocol using python to THINGS SPEAK.



Fig 6: graphical representation of brain wave data

The main purpose of this paper is to analyzing brain activity of humans using cloud based technology and also for testing the children's attention level and concentration levels. By using these signals we can control the daily electronics devices like television mobile etc. The proposed system for the integration of BCI and IoT is formed by a single channel EEG device, a signal processing module to determine the user's brain activity



Fig 7: graphical representation of brain wave data

and power efficiency. As the technology advances prediction of brain disease will become easy day by day. Future scope will the analyzing the stress and metal strength of a person by brain wave levels using cloud based technology.

Medical electronics has been a field of continuous evolvement and innovations. Even with these continuous innovations, there is always room for more. EEG is an technique that reads scalp electrical activity(voltage) generated by Brain structure across time.



Fig 7: Prototype

and also for testing the children's attention level and concentration levels. The application can be made simpler for usage and headset design could be changed to make it easier for everyday wearing. Moreover, employment of event driven data acquisition and transmission will add system resource utilization

fig 8: aerial view of prototype

v. REFERCNCES

- [1] Drowsiness Detection and Monitoring the Sleeping Pattern using Brainwaves Technology and IoT Neha Borulkar 1 , Pravin Pandey 2 , Chintan Davda 3 , and Joyce Chettiar 4 1,2,3,4U.G.Student. S. Zain Uddin, Z... 2018 IEEE
- [2] Brain-Computer Interface Learning for Quadriplegics Sastha System Р. Kanagasabai¹, R. Gautam², Dr. G.N. Rathna 2016 IEEE 4th International Conference on MOOCs. Innovation and Technology Education
- [3] A Brain-computer interface control in a virtual reality environment and applications for the internet of things Christopher G. Coogan1, and Bin He1,2 1 Department of Biomedical Engineering, University of Minnesota, Minneapolis, MN 55106 USA 2 Department of Biomedical Engineering, Carnegie Mellon

University, Pittsburgh, PA 15213 USA IEEE-2018

- [4] M. A. Ahamed, M. A. Ahad, M. H. A. Sohag and M. Ahmad, "Development of low cost wireless biosignal acquisition system for ECG EMG and EOG," 2015 2nd International Conference on Electrical Information and Communication Technologies (EICT), Khulna, 2015, pp. 195-199.
- [5] F. A. Mujica et al., "Teaching digital signal processing with Stanford's Lab-in-a-Box," 2015 IEEE Signal Processing and Signal Processing Education Workshop (SP/SPE), Salt Lake City, UT, 2015, pp. 307-312.
- [6] Brain-Computer Interfaces for Internet of Things † Francisco Laport *, Francisco J. Vazquez-Araujo, Paula M. Castro and Adriana Dapena D. Bright, A. Nair, D 2018
- [7] MQTT based Home Automation System Using ESP8266 Ravi Kishore Kodali and SreeRamya Soratka 2015
- [8] IDIY EEG (and ECG) Circuit Instructableshttps://www.instructables.com/id/D IY-EEG-and-ECG-Circuit/
- [9] EEG Pocket Guide,iMotions,2016, https://imotions.com/wpcontent/uploads/Guides/iMotions_Guide_EEG_ PocketGuide_2016.pdf [10] NANO to ESP8266 serial fail:https://forum.arduino.cc/index.php?topic=5 41187.0
- [11] Cloud-based Mobile Platform for EEG Signal Analysis Emir Džaferović, 1 Sabahudin Vrtagić1, Lejla Bandić1, Jasmin Kevric1, Abdulhamit Subasi2, Saeed Mian Qaisar2 1 Faculty of Engineering and Information Technologies, International Burch University, Sarajevo, Bosnia and Herzegovina
- [12] A 24 hour IoT framework for Monitoring and Managing Home Automation G Kesavan, P Sanjeevi, and P Viswanathan School of Information Technology and Engineering, VIT University(2017)